SAIL-M12WM12G-8-2.0U



Weidmüller Interface GmbH & Co. KG

Klingenbergstraße 26 D-32758 Detmold Germany

www.weidmueller.com





Sensor/actuator cables are used for wiring sensors and actuators and for transmitting data or power in various applications. The moulded cable offers connected and tested connection of the plug-in connector to the cable ex-works. The cables may be exposed to a wide range of conditions, such as humidity, dust, heat, cold, shock or vibration.

Our developers have focused specifically on this issue and designed a host of different M8 and M12 sensor-actuator cables so you are bound to find the solution you need for your application.

Is there something you have not managed to find or you feel needs explanation? Talk to us!

General ordering data

Version	Sensor/actuator line, Connecting line, M12 / M12, Number of poles : 8, 2 m, pin, angled - bush straight, Shielded: No, LED: No, Sheath material: PUR, Halogen: No	
Order No.	<u>1937470200</u>	
Туре	SAIL-M12WM12G-8-2.0U	
GTIN (EAN)	4032248608614	
Qty.	1 pc(s).	

Creation date October 30, 2021 11:47:52 AM CEST

Technical data

SAIL-M12WM12G-8-2.0U



Weidmüller Interface GmbH & Co. KG

Klingenbergstraße 26 D-32758 Detmold Germany

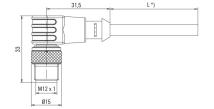
www.weidmueller.com

Dimensions and weight	S		
Net weight	117 g		
Environmental Product			
REACH SVHC	Lead 7439-92-1		
Electrical properties			
Insulation strength	10 ⁸ Ω	Rated current	2 A (8-pole) / 1.5 A (12- pole)
Rated voltage	30 V		
General standards			
Connector standard	IEC 61076-2-101		
Standards			
Connector standard	IEC 61076-2-101	Shock and vibration proof according to	Section B
Classifications			
ETIM C.O.	50001055		50001055
ETIM 6.0 ETIM 8.0	EC001855 EC001855	ETIM 7.0 ECLASS 9.0	EC001855 27-06-03-11
ECLASS 9.1	27-06-03-11	ECLASS 10.0	27-06-03-11
ECLASS 11.0	27-06-03-11		27 00 03 11
Approvals			
Approvals			
ROHS	Conform		
Downloads			
Engineering Data	EPLAN, WSCAD Catalogues in PDF-forma	*	
Catalogues Brochures	<u>FL FIELDWIRING EN</u>	<u>11</u>	

SAIL-M12WM12G-8-2.0U

Drawings

Dimensioned drawing



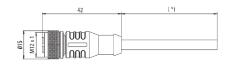


Weidmüller Interface GmbH & Co. KG

Klingenbergstraße 26 D-32758 Detmold Germany

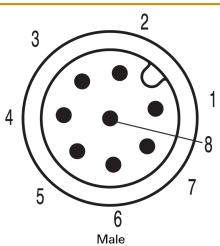
www.weidmueller.com

Dimensioned drawing

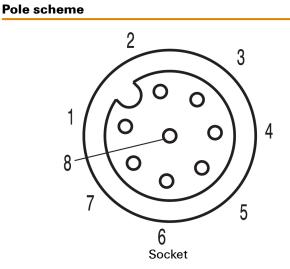


Male, angled

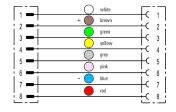
Pole scheme



Straight socket



Wiring diagram



The ideal tool: Screwty ^{® with torque function}



Light, securely screwed-in round plug-in connectors. Screwty set DM / VPE: 1 / Order No.: 192000000 Adapters: M12, M12 F, M8, M8 F

Creation date October 30, 2021 11:47:52 AM CEST