SIEMENS

Data sheet 3RP2540-2AW30



Timing relay, electronic OFF delay without control signal or smooth passing make contact non-volatile 7 time ranges 0.05...600 s 12-240 V AC/DC at 50/60 Hz AC, 1 change-over contact with LED Spring-type terminal (push-in)

product brand name	SIRIUS	
product designation	timing relay	
design of the product	OFF-delay without control signal, non-volatile, passing make contact	
product type designation	3RP25	
General technical data		
product component		
 relay output 	Yes	
• semi-conductor output	No	
product extension required remote control	No	
product extension optional remote control	No	
power loss [W] maximum	2 W	
insulation voltage for overvoltage category III according to IEC 60664 with degree of pollution 3 rated value	300 V	
test voltage for isolation test	2.5 kV	
degree of pollution	3	
surge voltage resistance rated value	4 000 V	
protection class IP	IP20	
shock resistance according to IEC 60068-2-27	11g / 15 ms	
mechanical service life (operating cycles) typical	10 000 000	
electrical endurance (operating cycles) at AC-15 at 230 V typical	100 000	
adjustable time	0.05 600 s	
adjustable time note	minimum value at function N = 0.5 s	
relative setting accuracy relating to full-scale value	5 %; +/-	
thermal current	5 A	
minimum ON period	250 ms	
recovery time	250 ms	
reference code according to IEC 81346-2	К	
relative repeat accuracy	1 %; +/-	
influence of the surrounding temperature	1% in the whole temperature range to the set runtime	
power supply influence	1% in the whole voltage range to the set runtime	
Substance Prohibitance (Date)	09/12/2014	
SVHC substance name	Blei - 7439-92-1 Bleimonoxid (Bleioxid) - 1317-36-8	
Control circuit/ Control		
type of voltage of the control supply voltage	AC/DC	
control supply voltage 1 at AC		
● at 50 Hz	12 240 V	
• at 60 Hz	12 240 V	
control supply voltage frequency 1	50 60 Hz	
control supply voltage 1		

• at DC	12 240 V
operating range factor control supply voltage rated value at DC	
• initial value	0.85
• full-scale value	1.1
operating range factor control supply voltage rated value at AC at 50 Hz	
initial value	0.85
full-scale value	1.1
operating range factor control supply voltage rated value at AC at 60 Hz	
• initial value	0.85
• full-scale value	1.1
inrush current peak	
• at 24 V	0.4 A
• at 240 V	5 A
duration of inrush current peak	
• at 24 V	0.3 ms
• at 240 V	0.5 ms
Switching Function	
switching function	
ON-delay	No
ON-delay/instantaneous contact	No
passing make contact	Yes
passing make contact/instantaneous contact	No
OFF delay	Yes
switching function	
flashing symmetrically with interval start/instantaneous	No
flashing symmetrically with interval start	No
flashing symmetrically with pulse start/instantaneous	No
flashing symmetrically with pulse start	No
flashing asymmetrically with interval start	No
flashing asymmetrically with pulse start	No
switching function	
star-delta circuit with delay time	No
star-delta circuit	No
switching function with control signal	
additive ON-delay	No
passing break contact	No
 passing break contact/instantaneous 	No
OFF delay	No
OFF delay/instantaneous	No
• pulse delayed	No
 pulse delayed/instantaneous 	No
• pulse-shaping	No
 pulse-shaping/instantaneous 	No
 additive ON-delay/instantaneous 	No
 ON-delay/OFF-delay/instantaneous 	No
 passing make contact 	No
passing make contact/instantaneous contact	No
switching function of interval relay with control signal	
 retrotriggerable with deactivated control signal/instantaneous contact 	No
 retrotriggerable with switched-on control signal 	No
 retrotriggerable with switched-on control signal/instantaneous contact 	No
retriggerable with deactivated control signal	No
Short-circuit protection	
design of the fuse link for short-circuit protection of the auxiliary switch required	fuse gL/gG: 4 A
Auxiliary circuit	
material of switching contacts	AgSnO2

number of NC contacts	
 delayed switching 	0
 instantaneous contact 	0
number of NO contacts	
delayed switching	0
instantaneous contact	0
number of CO contacts	·
	1
delayed switching instantaneous content	0
• instantaneous contact	U .
operational current of auxiliary contacts at AC-15	
● at 24 V	3 A
● at 250 V	3 A
operational current of auxiliary contacts at DC-13	
• at 24 V	1 A
• at 125 V	0.2 A
• at 250 V	0.1 A
operating frequency with 3RT2 contactor maximum	5 000 1/h
contact reliability of auxiliary contacts	one incorrect switching operation of 100 million switching operations (17 V, 5
	mA)
switching capacity current with inductive load	0.01 3 A
Inputs/ Outputs	
product function	
at the relay outputs switchover delayed/without delay	No
non-volatile	Yes
Electromagnetic compatibility	163
EMC emitted interference according to IEC 61812-1	ambience A (industrial sector)
EMC immunity according to IEC 61812-1	corresponds to degree of severity 3
conducted interference	
 due to burst according to IEC 61000-4-4 	2 kV network connection / 1 kV control connection
 due to conductor-earth surge according to IEC 61000-4-5 	2 kV
due to conductor-conductor surge according to IEC	1 kV
61000-4-5	40.1//
field-based interference according to IEC 61000-4-3	10 V/m
electrostatic discharge according to IEC 61000-4-2	4 kV contact discharge / 8 kV air discharge
Safety related data	
Safety related data category according to EN 954-1	none
Safety related data	none IP20
Safety related data category according to EN 954-1	
Safety related data category according to EN 954-1 protection class IP on the front according to IEC 60529	IP20
Safety related data category according to EN 954-1 protection class IP on the front according to IEC 60529 type of insulation	IP20
Safety related data category according to EN 954-1 protection class IP on the front according to IEC 60529 type of insulation Connections/ Terminals product component removable terminal for auxiliary and	IP20 Basic insulation
Safety related data category according to EN 954-1 protection class IP on the front according to IEC 60529 type of insulation Connections/ Terminals product component removable terminal for auxiliary and control circuit	IP20 Basic insulation Yes
Safety related data category according to EN 954-1 protection class IP on the front according to IEC 60529 type of insulation Connections/ Terminals product component removable terminal for auxiliary and control circuit type of electrical connection for auxiliary and control circuit	IP20 Basic insulation Yes
Safety related data category according to EN 954-1 protection class IP on the front according to IEC 60529 type of insulation Connections/ Terminals product component removable terminal for auxiliary and control circuit type of electrical connection for auxiliary and control circuit type of connectable conductor cross-sections	IP20 Basic insulation Yes spring-loaded terminals (push-in)
Safety related data category according to EN 954-1 protection class IP on the front according to IEC 60529 type of insulation Connections/ Terminals product component removable terminal for auxiliary and control circuit type of electrical connection for auxiliary and control circuit type of connectable conductor cross-sections • solid • finely stranded with core end processing	IP20 Basic insulation Yes spring-loaded terminals (push-in) 0.5 4 mm²
Safety related data category according to EN 954-1 protection class IP on the front according to IEC 60529 type of insulation Connections/ Terminals product component removable terminal for auxiliary and control circuit type of electrical connection for auxiliary and control circuit type of connectable conductor cross-sections	IP20 Basic insulation Yes spring-loaded terminals (push-in) 0.5 4 mm² 0.5 2.5 mm²
Safety related data category according to EN 954-1 protection class IP on the front according to IEC 60529 type of insulation Connections/ Terminals product component removable terminal for auxiliary and control circuit type of electrical connection for auxiliary and control circuit type of connectable conductor cross-sections	IP20 Basic insulation Yes spring-loaded terminals (push-in) 0.5 4 mm² 0.5 2.5 mm² 0.5 4 mm² 20 12
Safety related data category according to EN 954-1 protection class IP on the front according to IEC 60529 type of insulation Connections/ Terminals product component removable terminal for auxiliary and control circuit type of electrical connection for auxiliary and control circuit type of connectable conductor cross-sections	IP20 Basic insulation Yes spring-loaded terminals (push-in) 0.5 4 mm² 0.5 2.5 mm² 0.5 4 mm²
Safety related data category according to EN 954-1 protection class IP on the front according to IEC 60529 type of insulation Connections/ Terminals product component removable terminal for auxiliary and control circuit type of electrical connection for auxiliary and control circuit type of connectable conductor cross-sections	IP20 Basic insulation Yes spring-loaded terminals (push-in) 0.5 4 mm² 0.5 2.5 mm² 0.5 4 mm² 20 12
Safety related data category according to EN 954-1 protection class IP on the front according to IEC 60529 type of insulation Connections/ Terminals product component removable terminal for auxiliary and control circuit type of electrical connection for auxiliary and control circuit type of connectable conductor cross-sections	IP20 Basic insulation Yes spring-loaded terminals (push-in) 0.5 4 mm² 0.5 2.5 mm² 0.5 4 mm² 20 12 20 12
Safety related data category according to EN 954-1 protection class IP on the front according to IEC 60529 type of insulation Connections/ Terminals product component removable terminal for auxiliary and control circuit type of electrical connection for auxiliary and control circuit type of connectable conductor cross-sections	IP20 Basic insulation Yes spring-loaded terminals (push-in) 0.5 4 mm² 0.5 2.5 mm² 0.5 4 mm² 20 12 20 12 0.5 4 mm² 0.5 2.5 mm²
Safety related data category according to EN 954-1 protection class IP on the front according to IEC 60529 type of insulation Connections/ Terminals product component removable terminal for auxiliary and control circuit type of electrical connection for auxiliary and control circuit type of connectable conductor cross-sections	IP20 Basic insulation Yes spring-loaded terminals (push-in) 0.5 4 mm² 0.5 2.5 mm² 0.5 4 mm² 20 12 20 12
Safety related data category according to EN 954-1 protection class IP on the front according to IEC 60529 type of insulation Connections/ Terminals product component removable terminal for auxiliary and control circuit type of electrical connection for auxiliary and control circuit type of connectable conductor cross-sections	IP20 Basic insulation Yes spring-loaded terminals (push-in) 0.5 4 mm² 0.5 2.5 mm² 0.5 4 mm² 20 12 20 12 0.5 4 mm² 0.5 2.5 mm²
Safety related data category according to EN 954-1 protection class IP on the front according to IEC 60529 type of insulation Connections/ Terminals product component removable terminal for auxiliary and control circuit type of electrical connection for auxiliary and control circuit type of connectable conductor cross-sections	IP20 Basic insulation Yes spring-loaded terminals (push-in) 0.5 4 mm² 0.5 2.5 mm² 0.5 4 mm² 20 12 20 12 0.5 4 mm² 0.5 4 mm² 0.5 4 mm²
Safety related data category according to EN 954-1 protection class IP on the front according to IEC 60529 type of insulation Connections/ Terminals product component removable terminal for auxiliary and control circuit type of electrical connection for auxiliary and control circuit type of connectable conductor cross-sections	IP20 Basic insulation Yes spring-loaded terminals (push-in) 0.5 4 mm² 0.5 2.5 mm² 0.5 4 mm² 20 12 20 12 0.5 4 mm²
Safety related data category according to EN 954-1 protection class IP on the front according to IEC 60529 type of insulation Connections/ Terminals product component removable terminal for auxiliary and control circuit type of electrical connection for auxiliary and control circuit type of connectable conductor cross-sections	IP20 Basic insulation Yes spring-loaded terminals (push-in) 0.5 4 mm² 0.5 2.5 mm² 0.5 4 mm² 20 12 20 12 20 12 0.5 4 mm² 0.5 4 mm² 0.5 4 mm²
Safety related data category according to EN 954-1 protection class IP on the front according to IEC 60529 type of insulation Connections/ Terminals product component removable terminal for auxiliary and control circuit type of electrical connection for auxiliary and control circuit type of connectable conductor cross-sections	IP20 Basic insulation Yes spring-loaded terminals (push-in) 0.5 4 mm² 0.5 2.5 mm² 0.5 4 mm² 20 12 20 12 0.5 4 mm²
Safety related data category according to EN 954-1 protection class IP on the front according to IEC 60529 type of insulation Connections/ Terminals product component removable terminal for auxiliary and control circuit type of electrical connection for auxiliary and control circuit type of connectable conductor cross-sections	IP20 Basic insulation Yes spring-loaded terminals (push-in) 0.5 4 mm² 0.5 2.5 mm² 0.5 4 mm² 20 12 20 12 0.5 4 mm²
Safety related data category according to EN 954-1 protection class IP on the front according to IEC 60529 type of insulation Connections/ Terminals product component removable terminal for auxiliary and control circuit type of electrical connection for auxiliary and control circuit type of connectable conductor cross-sections	IP20 Basic insulation Yes spring-loaded terminals (push-in) 0.5 4 mm² 0.5 2.5 mm² 0.5 4 mm² 20 12 20 12 0.5 4 mm² 0.5 4 mm² 0.5 4 mm² 0.5 4 mm² 0.5 2.5 mm² 0.5 2.5 mm² 0.5 2.5 mm²
Safety related data category according to EN 954-1 protection class IP on the front according to IEC 60529 type of insulation Connections/ Terminals product component removable terminal for auxiliary and control circuit type of electrical connection for auxiliary and control circuit type of connectable conductor cross-sections	IP20 Basic insulation Yes spring-loaded terminals (push-in) 0.5 4 mm² 0.5 2.5 mm² 0.5 4 mm² 20 12 20 12 0.5 4 mm² 0.5 12 mm² 0.5 4 mm²
Safety related data category according to EN 954-1 protection class IP on the front according to IEC 60529 type of insulation Connections/ Terminals product component removable terminal for auxiliary and control circuit type of electrical connection for auxiliary and control circuit type of connectable conductor cross-sections	IP20 Basic insulation Yes spring-loaded terminals (push-in) 0.5 4 mm² 0.5 2.5 mm² 0.5 4 mm² 20 12 20 12 0.5 4 mm² 0.5 4 mm² 0.5 4 mm² 0.5 2.5 mm² 0.5 12 any screw and snap-on mounting onto 35 mm DIN rail
Safety related data category according to EN 954-1 protection class IP on the front according to IEC 60529 type of insulation Connections/ Terminals product component removable terminal for auxiliary and control circuit type of electrical connection for auxiliary and control circuit type of connectable conductor cross-sections	IP20 Basic insulation Yes spring-loaded terminals (push-in) 0.5 4 mm² 0.5 4 mm² 20 12 0.5 4 mm² 0.5 4 mm² 20 12 20 12 any screw and snap-on mounting onto 35 mm DIN rail 100 mm

required spacing	
 with side-by-side mounting 	
— forwards	0 mm
— backwards	0 mm
— upwards	0 mm
— downwards	0 mm
— at the side	0 mm
 for grounded parts 	
— forwards	0 mm
— backwards	0 mm
— upwards	0 mm
— at the side	0 mm
— downwards	0 mm
 for live parts 	
— forwards	0 mm
— backwards	0 mm
— upwards	0 mm
— downwards	0 mm
— at the side	0 mm
Ambient conditions	
installation altitude at height above sea level maximum	2 000 m
ambient temperature	
 during operation 	-25 +60 °C
during storage	-40 +85 °C
during transport	-40 +85 °C
relative humidity during operation	10 95 %
Approvals Certificates	

General Product Approval



Confirmation









EMV Test Certificates Marine / Shipping



Type Test Certificates/Test Report









Marine / Shipping

other





Confirmation

Siemens has decided to exit the Russian market (see here).

https://press.siemens.com/global/en/pressrelease/siemens-wind-down-russian-business

Siemens is working on the renewal of the current EAC certificates.

Please contact your local Siemens office on the status of validity of the EAC certification if you intend to import or offer to supply these products to an EAC relevant market (other than the sanctioned EAEU member states Russia or Belarus).

Information on the packaging

https://support.industry.siemens.com/cs/ww/en/view/109813875

Information- and Downloadcenter (Catalogs, Brochures,...)

https://www.siemens.com/ic10

Industry Mall (Online ordering system)

https://mall.industry.siemens.com/mall/en/en/Catalog/product?mlfb=3RP2540-2AW30

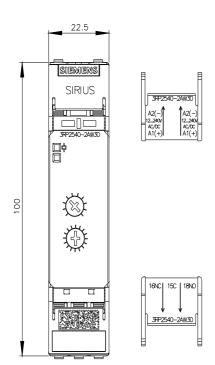
Cax online generator

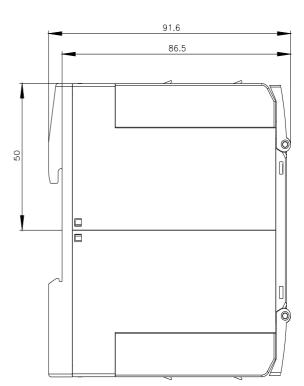
http://support.automation.siemens.com/WW/CAXorder/default.aspx?lang=en&mlfb=3RP2540-2AW30

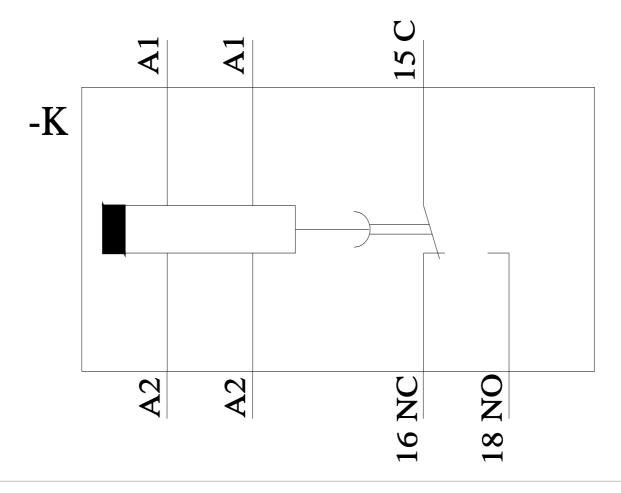
Service&Support (Manuals, Certificates, Characteristics, FAQs,...)

Characteristic: Derating

https://support.industry.siemens.com/cs/ww/en/ps/3RP2540-2AW30/manual







last modified: 11/6/2023 🖸