SIEMENS

Data sheet 3RP2540-2AB30



Timing relay, electronic OFF delay without control signal or smooth passing make contact non-volatile 7 time ranges 0.05...600 s 24 V AC/DC, 1 change-over contact with LED, Spring-type terminal (push-in)

product brand name	SIRIUS
product designation	timing relay
design of the product	OFF-delay without control signal, non-volatile, passing make contact
product type designation	3RP25
General technical data	
product component	
• relay output	Yes
 semi-conductor output 	No
product extension required remote control	No
product extension optional remote control	No
power loss [W] maximum	2 W
insulation voltage for overvoltage category III according to IEC 60664 with degree of pollution 3 rated value	300 V
test voltage for isolation test	2.5 kV
degree of pollution	3
surge voltage resistance rated value	4 000 V
protection class IP	IP20
shock resistance according to IEC 60068-2-27	11g / 15 ms
mechanical service life (operating cycles) typical	10 000 000
electrical endurance (operating cycles) at AC-15 at 230 V typical	100 000
adjustable time	0.05 600 s
adjustable time note	minimum value at function N = 0.5 s
relative setting accuracy relating to full-scale value	5 %; +/-
thermal current	5 A
minimum ON period	250 ms
recovery time	250 ms
reference code according to IEC 81346-2	K
relative repeat accuracy	1 %; +/-
influence of the surrounding temperature	1% in the whole temperature range to the set runtime
power supply influence	1% in the whole voltage range to the set runtime
Substance Prohibitance (Date)	09/12/2014
SVHC substance name	Blei - 7439-92-1 Bleimonoxid (Bleioxid) - 1317-36-8
Control circuit/ Control	
type of voltage of the control supply voltage	AC/DC
control supply voltage 1 at AC	
• at 50 Hz rated value	24 V
at 60 Hz rated value	24 V
control supply voltage frequency 1	50 60 Hz
control supply voltage 1	

at DC vated value	24.1/
at DC rated value	24 V
operating range factor control supply voltage rated value at DC	
• initial value	0.85
full-scale value	1.1
operating range factor control supply voltage rated value at	1.1
AC at 50 Hz	
initial value	0.85
full-scale value	1.1
operating range factor control supply voltage rated value at	
AC at 60 Hz	
• initial value	0.85
• full-scale value	1.1
inrush current peak	
• at 24 V	2 A
duration of inrush current peak	
• at 24 V	1 ms
Switching Function	
switching function	
ON-delay	No
ON-delay/instantaneous contact	No
•	Yes
passing make contact passing make contact/instantaneous contact	
passing make contact/instantaneous contact	No Von
OFF delay Authorizer for a first for	Yes
switching function	.,
flashing symmetrically with interval start/instantaneous	No
flashing symmetrically with interval start	No
flashing symmetrically with pulse start/instantaneous	No
 flashing symmetrically with pulse start 	No
 flashing asymmetrically with interval start 	No
flashing asymmetrically with pulse start	No
switching function	
 star-delta circuit with delay time 	No
star-delta circuit	No
switching function with control signal	
 additive ON-delay 	No
 passing break contact 	No
 passing break contact/instantaneous 	No
OFF delay	No
 OFF delay/instantaneous 	No
pulse delayed	No
• pulse delayed/instantaneous	No
• pulse-shaping	No
pulse-shaping/instantaneous	No
additive ON-delay/instantaneous	No
ON-delay/OFF-delay/instantaneous	No
passing make contact	No
passing make contact/instantaneous contact	No
switching function of interval relay with control signal	
retrotriggerable with deactivated control signal/instantaneous contact	No
retrotriggerable with switched-on control signal	No
retrotriggerable with switched-on control signal/instantaneous contact	No
retriggerable with deactivated control signal	No
Short-circuit protection	110
design of the fuse link for short-circuit protection of the auxiliary	fuse gL/gG: 4 A
switch required	1000 gu/go. 4 A
Auxiliary circuit	
material of switching contacts	AgSnO2
number of NC contacts	
 delayed switching 	0

• instantaneous contact	0
number of NO contacts	
 delayed switching 	0
instantaneous contact	0
number of CO contacts	
 delayed switching 	1
• instantaneous contact	0
operational current of auxiliary contacts at AC-15	
● at 24 V	3 A
● at 250 V	3 A
operational current of auxiliary contacts at DC-13	
● at 24 V	1 A
• at 125 V	0.2 A
• at 250 V	0.1 A
operating frequency with 3RT2 contactor maximum	5 000 1/h
contact reliability of auxiliary contacts	one incorrect switching operation of 100 million switching operations (17 V, 5
	mA)
switching capacity current with inductive load	0.01 3 A
Inputs/ Outputs	
product function	
at the relay outputs switchover delayed/without delay	No
• non-volatile	Yes
Electromagnetic compatibility	
EMC emitted interference according to IEC 61812-1	ambience A (industrial sector)
EMC immunity according to IEC 61812-1	corresponds to degree of severity 3
conducted interference	
 due to burst according to IEC 61000-4-4 	2 kV network connection / 1 kV control connection
 due to conductor-earth surge according to IEC 61000-4-5 	2 kV
 due to conductor-conductor surge according to IEC 61000-4-5 	1 kV
field-based interference according to IEC 61000-4-3	10 V/m
electrostatic discharge according to IEC 61000-4-2	4 kV contact discharge / 8 kV air discharge
Safety related data	4 KV Contact discharge 70 KV all discharge
	none
category according to EN 954-1 protection class IP on the front according to IEC 60529	none IP20
type of insulation	Basic insulation
Connections/ Terminals	Dasic Ilisulation
-	Voc
product component removable terminal for auxiliary and control circuit	Yes
type of electrical connection for auxiliary and control circuit	spring-loaded terminals (push-in)
type of connectable conductor cross-sections	. ,
• solid	0.5 4 mm²
finely stranded with core end processing	0.5 2.5 mm²
finely stranded without core end processing	0.5 4 mm²
• for AWG cables solid	20 12
for AWG cables stranded	20 12
connectable conductor cross-section	
• solid	0.5 4 mm²
finely stranded with core end processing	0.5 2.5 mm²
finely stranded without core end processing	0.5 4 mm²
AWG number as coded connectable conductor cross section	
• solid	20 12
stranded	20 12
Installation/ mounting/ dimensions	
mounting position	any
fastening method	screw and snap-on mounting onto 35 mm DIN rail
height	100 mm
width	22.5 mm
depth	90 mm
required spacing	
with side-by-side mounting	

— forwards	0 mm	
— backwards	0 mm	
— upwards	0 mm	
— downwards	0 mm	
— at the side	0 mm	
 for grounded parts 		
— forwards	0 mm	
— backwards	0 mm	
— upwards	0 mm	
— at the side	0 mm	
— downwards	0 mm	
for live parts		
— forwards	0 mm	
— backwards	0 mm	
— upwards	0 mm	
— downwards	0 mm	
— at the side	0 mm	
Ambient conditions		
installation altitude at height above sea level maximum	2 000 m	
ambient temperature		
 during operation 	-25 +60 °C	
during storage	-40 +85 °C	
during transport	-40 +85 °C	
relative humidity during operation	10 95 %	
Approvals Certificates		

General Product Approval



Confirmation









EMV

Test Certificates

Marine / Shipping



Type Test Certificates/Test Report









Marine / Shipping

other





Confirmation

Siemens has decided to exit the Russian market (see here).

https://press.siemens.com/global/en/pressrelease/siemens-wind-down-russian-business

Siemens is working on the renewal of the current EAC certificates.

Please contact your local Siemens office on the status of validity of the EAC certification if you intend to import or offer to supply these products to an EAC relevant market (other than the sanctioned EAEU member states Russia or Belarus).

Information on the packaging

https://support.industry.siemens.com/cs/ww/en/view/109813875

Information- and Downloadcenter (Catalogs, Brochures,...)

https://www.siemens.com/ic10

Industry Mall (Online ordering system)

https://mall.industry.siemens.com/mall/en/en/Catalog/product?mlfb=3RP2540-2AB30

Cax online generator

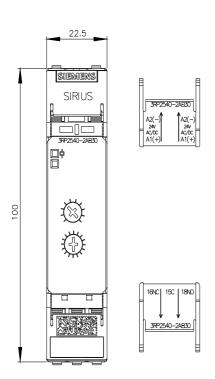
http://support.automation.siemens.com/WW/CAXorder/default.aspx?lang=en&mlfb=3RP2540-2AB30

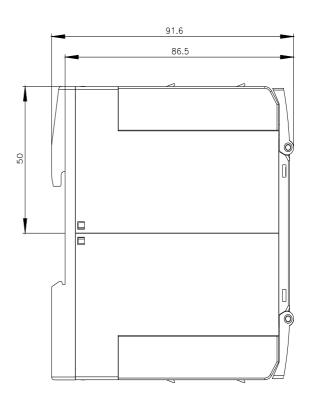
Service&Support (Manuals, Certificates, Characteristics, FAQs,...)

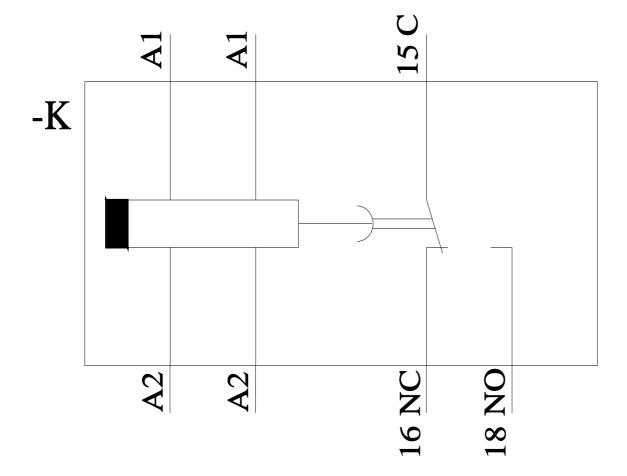
https://support.industry.siemens.com/cs/ww/en/ps/3RP2540-2AB30

Image database (product images, 2D dimension drawings, 3D models, device circuit diagrams, EPLAN macros, ...)

http://www.automation.siemens.com/bilddb/cax_de.aspx?mlfb=3RP2540-2AB30&lang=en







last modified: 11/6/2023 🖸