SIEMENS

Data sheet 5SM2623-0



RC unit for 5SL4, 2-pole, type AC, In: 40 A, 300 mA, Un AC: 230 V

Model	
product brand name	SENTRON
product designation	RCD-unit
design of the product	instantaneous
product type designation	5SM2
product variations	for 5SL4
General technical data	
number of poles	2
design of pole	2 poles
size of installation devices according to DIN 43880	1
touch protection against electrical shock according to EN 50274	Finger and back-of-hand safe
mechanical service life (operating cycles) typical	10 000
overvoltage category	III
degree of pollution	2
Voltage	
type of voltage of the operating voltage	AC
insulation voltage (Ui) rated value	460 V
surge voltage resistance rated value	4 000 V
tripping fault current rated value	300 mA
operational current	
• at 40 °C rated value	37.2 A
 at 45 °C rated value 	37.2 A
 at 50 °C rated value 	36 A
• at 55 °C rated value	34.8 A
• at 60 °C rated value	34 A
• at 65 °C rated value	33.2 A
 at 70 °C rated value 	32 A
at AC rated value	40 A
residual current type	AC
supply voltage	
at AC rated value	230 V
for testing equipment minimum	195 V
value range of the supply voltage frequency	50 Hz
value range of the operating frequency	50 Hz
Protection class	
protection class IP	IP20, if the distribution board is installed, with connected conductors
protection function false tripping	Yes
Dissipation	
power loss [W]	
for rated value of the current at AC in hot operating state	1.9 W

per pole	
• maximum	3.8 W
Product details	
product feature	
OFF-delay time adjustable	No
rated fault current adjustable	No
• sealable	No
Connections	
connectable conductor cross-section solid	
• minimum	1.5 mm ²
• maximum	25 mm²
connectable conductor cross-section stranded	
• minimum	1.5 mm ²
• maximum	25 mm²
tightening torque with screw-type terminals	
• minimum	2.5 N·m
• maximum	3 N·m
position of power supply cord	top or bottom
Mechanical Design	
height	90 mm
neight	90 11111
width	70 mm
width	70 mm
width depth	70 mm 70 mm
width depth installation depth	70 mm 70 mm 70 mm
width depth installation depth number of modular width units	70 mm 70 mm 70 mm 2
width depth installation depth number of modular width units fastening method	70 mm 70 mm 70 mm 2 REG
width depth installation depth number of modular width units fastening method mounting position	70 mm 70 mm 70 mm 2 REG any
width depth installation depth number of modular width units fastening method mounting position net weight	70 mm 70 mm 70 mm 2 REG any
width depth installation depth number of modular width units fastening method mounting position net weight Environmental conditions	70 mm 70 mm 70 mm 2 REG any
width depth installation depth number of modular width units fastening method mounting position net weight Environmental conditions ambient temperature during operation	70 mm 70 mm 70 mm 2 REG any 210 g
width depth installation depth number of modular width units fastening method mounting position net weight Environmental conditions ambient temperature during operation • minimum	70 mm 70 mm 70 mm 2 REG any 210 g
width depth installation depth number of modular width units fastening method mounting position net weight Environmental conditions ambient temperature during operation • minimum • maximum	70 mm 70 mm 70 mm 2 REG any 210 g
width depth installation depth number of modular width units fastening method mounting position net weight Environmental conditions ambient temperature during operation • minimum • maximum ambient temperature during storage	70 mm 70 mm 70 mm 2 REG any 210 g
width depth installation depth number of modular width units fastening method mounting position net weight Environmental conditions ambient temperature during operation • minimum • maximum ambient temperature during storage • minimum	70 mm 70 mm 70 mm 2 REG any 210 g -5 °C 45 °C
width depth installation depth number of modular width units fastening method mounting position net weight Environmental conditions ambient temperature during operation • minimum • maximum ambient temperature during storage • minimum • maximum number of test cycles for environmental testing according to IEC	70 mm 70 mm 70 mm 2 REG any 210 g -5 °C 45 °C -40 °C 75 °C

General Product Approval

Confirmation









Miscellaneous



Miscellaneous

Confirmation

Transport Information

Environmental Confirmations

urther information

Siemens has decided to exit the Russian market (see here).

https://press.siemens.com/global/en/pressrelease/siemens-wind-down-russian-business

Siemens is working on the renewal of the current EAC certificates.

Please contact your local Siemens office on the status of validity of the EAC certification if you intend to import or offer to supply these products to an EAC relevant market (other than the sanctioned EAEU member states Russia or Belarus).

Information on the packaging

https://support.industry.siemens.com/cs/ww/en/view/109813875

Information- and Downloadcenter (Catalogs, Brochures,...)

http://www.siemens.com/lowvoltage/catalogs

Industry Mall (Online ordering system)

https://mall.industry.siemens.com/mall/en/en/Catalog/product?mlfb=5SM2623-0

Service&Support (Manuals, Certificates, Characteristics, FAQs,...)

https://support.industry.siemens.com/cs/ww/en/ps/5SM2623-0

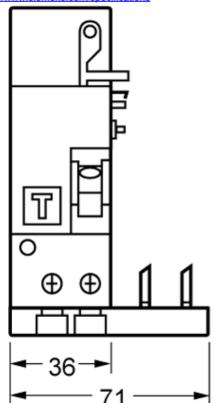
Image database (product images, 2D dimension drawings, 3D models, device circuit diagrams, ...) http://www.automation.siemens.com/bilddb/cax_en.aspx?mlfb=5SM2623-0

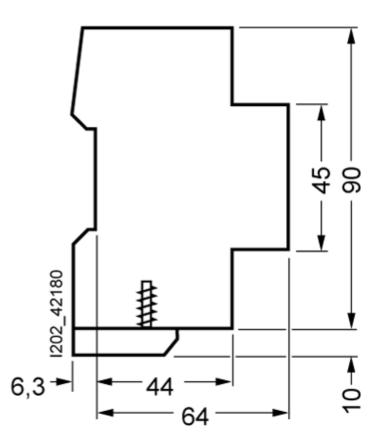
CAx-Online-Generator

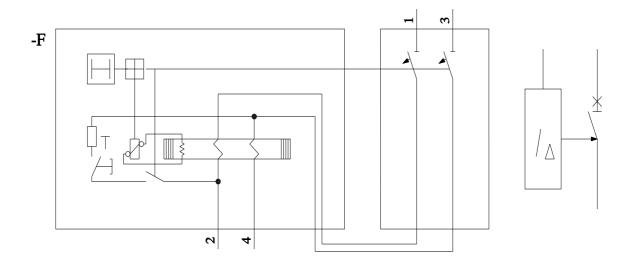
http://www.siemens.com/cax

Tender specifications

http://www.siemens.com/specifications







last modified: 8/13/2023 🖸