## **SIEMENS**

Data sheet 5SY8263-8



Miniature circuit breaker 400 V D=70 mm 25 kA according to EN 60947-2, 2P, D63

Model	
product brand name	SENTRON
product designation	Miniature circuit breaker
General technical data	
number of poles	2
design of pole	2P
tripping characteristic class	D
mechanical service life (operating cycles) typical	10 000
overvoltage category	III
degree of pollution	3
Voltage	
type of voltage of the operating voltage	AC
insulation voltage (Ui)	
<ul> <li>with single-phase operation at AC rated value</li> </ul>	440 V
<ul> <li>with multi-phase operation at AC rated value</li> </ul>	440 V
supply voltage with single-phase operation at AC rated value	230 V
operational current	
• at 50 °C rated value	61.05 A
• at 55 °C rated value	59.03 A
at AC rated value	63 A
Supply voltage	
supply voltage	
at AC rated value	400 V
at DC rated value	60 V
value range of the supply voltage frequency	50/60 Hz
operating voltage at DC rated value maximum	72 V
Protection class	
protection class IP	IP20, with connected conductors
Breaking Capacity	
switching capacity current	
<ul> <li>at DC according to IEC 60947-2 rated value</li> </ul>	15 kA
<ul> <li>according to IEC 60947-2 rated value</li> </ul>	20 kA
Dissipation	
power loss [W] for rated value of the current at AC in hot operating state per pole	5 W
Product details	
product component	
combined terminal top	Yes
combined terminal bottom	Yes
<ul> <li>neutral conductor switching</li> </ul>	No

product feature	
<ul> <li>properties for main switches in accordance with EN 60204-1</li> </ul>	Yes
• halogen-free	Yes
• sealable	Yes
• silicon-free	Yes
product extension installable supplementary devices	Yes
Product function	
set values setting current (li) for I-tripping	12,5
reference value setting current (Ii) for I-tripping	x In
Short circuit	
short-circuit current breaking capacity (Icn)	
at AC according to UL 1077 and CSA C22.2 No.235	5 kA
Connections	
connectable conductor cross-section solid	
minimum	0.75 mm <sup>2</sup>
maximum	35 mm <sup>2</sup>
connectable conductor cross-section stranded	33 11111
minimum	0.75 mm <sup>2</sup>
	0.75 mm²
maximum	35 111111
connectable conductor cross-section finely stranded with core end processing	
• minimum	0.75 mm²
maximum	25 mm²
AWG number as coded connectable conductor cross section	
• minimum	18
maximum	4
tightening torque [lbf·in] with screw-type terminals	
• minimum	22 lbf·in
• maximum	31 lbf-in
tightening torque with screw-type terminals	
• minimum	2.5 N·m
• maximum	3.5 N·m
position of power supply cord	Any
Mechanical Design	
height	90 mm
width	36 mm
depth	76 mm
installation depth	70 mm
number of modular width units	2
fastening method	Quick assembly system
mounting position	any
net weight	327 g
Environmental conditions	
influence of the surrounding temperature	max. 95% to 55°C, max. 55% to 70°C, max. 35% to 75°C
standard	IEC / EN 60947-2 / UL1077
vibration resistance according to IEC 60068-2-6	±1mm at 5 to 25Hz; 50m/s² at 25 to 150Hz
ambient temperature during operation	
minimum	-25 °C
• maximum	55 °C
ambient temperature during storage	•
minimum	-40 °C
maximum	75 °C
number of test cycles for environmental testing according to IEC	6
60068-2-30 Approvals Certificates	
General Product Approval	
223.m. 1.00m.01pp101ml	





Confirmation





other	Environment

**Miscellaneous** Confirmation **Environmental Confirmations** 

Siemens has decided to exit the Russian market (see here).

https://press.siemens.com/global/en/pressrelease/siemens-wind-down-russian-business

## Siemens is working on the renewal of the current EAC certificates.

Please contact your local Siemens office on the status of validity of the EAC certification if you intend to import or offer to supply these products to an EAC relevant market (other than the sanctioned EAEU member states Russia or Belarus).

## Information on the packaging

https://support.industry.siemens.com/cs/ww/en/view/109813875

Information- and Downloadcenter (Catalogs, Brochures,...)

http://www.siemens.com/lowvoltage/catalogs

Industry Mall (Online ordering system)

https://mall.industry.siemens.com/mall/en/en/Catalog/product?mlfb=5SY8263-8

Service&Support (Manuals, Certificates, Characteristics, FAQs,...)

https://support.industry.siemens.com/cs/ww/en/ps/5SY8263-8

Image database (product images, 2D dimension drawings, 3D models, device circuit diagrams, ...)

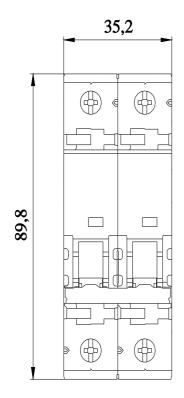
http://www.automation.siemens.com/bilddb/cax\_en.aspx?mlfb=5SY8263-8

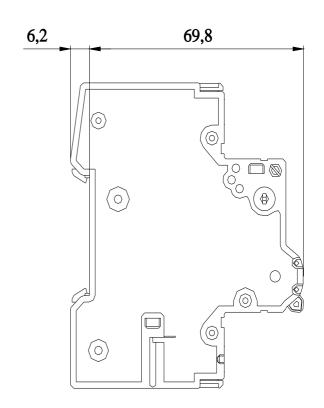
CAx-Online-Generator

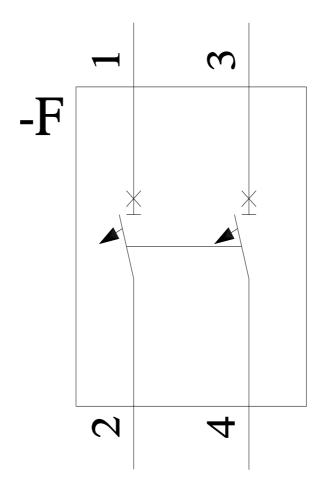
http://www.siemens.com/cax

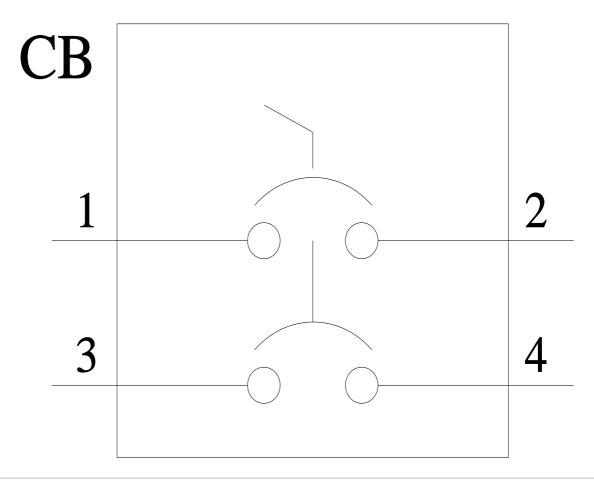
**Tender specifications** 

http://www.siemens.com/specifications









5SY82638 Page 4/5

last modified:

8/25/2023