## **SIEMENS**

Data sheet 5SM2645-0

RC unit for 5SY, 4-pole, type AC, In: 63 A, 300 mA, Un AC: 400  $\rm V$ 



Model	
product brand name	SENTRON
product designation	RCD-unit
design of the product	instantaneous
product type designation	5SM2
product variations	for 5SY
General technical data	
number of poles	4
design of pole	4 poles
size of installation devices according to DIN 43880	1
touch protection against electrical shock according to EN 50274	Finger and back-of-hand safe
mechanical service life (operating cycles) typical	10 000
overvoltage category	III
degree of pollution	2
Voltage	
type of voltage of the operating voltage	AC
insulation voltage (Ui) rated value	460 V
surge voltage resistance rated value	4 000 V
tripping fault current rated value	300 mA
operational current	
<ul> <li>at 40 °C rated value</li> </ul>	58.6 A
<ul> <li>at 45 °C rated value</li> </ul>	58.59 A
<ul> <li>at 50 °C rated value</li> </ul>	56.7 A
<ul> <li>at 55 °C rated value</li> </ul>	54.81 A
<ul> <li>at 60 °C rated value</li> </ul>	53.55 A
<ul> <li>at 65 °C rated value</li> </ul>	52.29 A
<ul> <li>at 70 °C rated value</li> </ul>	50.4 A
at AC rated value	63 A
residual current type	AC
supply voltage	
at AC rated value	400 V
for testing equipment minimum	195 V
value range of the supply voltage frequency	50 Hz
value range of the operating frequency	50 Hz
Protection class	
protection class IP	IP20, if the distribution board is installed, with connected conductors
protection function false tripping	Yes
Dissipation	
power loss [W]	
<ul> <li>for rated value of the current at AC in hot operating state</li> </ul>	3 W

per pole		
• maximum	9 W	
Product details		
product feature		
OFF-delay time adjustable	No	
rated fault current adjustable	No	
• sealable	No	
Connections		
connectable conductor cross-section solid		
• minimum	1.5 mm²	
• maximum	25 mm²	
connectable conductor cross-section stranded		
• minimum	1.5 mm²	
• maximum	25 mm²	
tightening torque with screw-type terminals		
• minimum	2.5 N·m	
• maximum	3 N·m	
position of power supply cord	top or bottom	
Mechanical Design		
height	90 mm	
width	124 mm	
depth	77 mm	
installation depth	70 mm	
number of modular width units	3	
fastening method	REG	
mounting position	any	
net weight	296 g	
Environmental conditions		
ambient temperature during operation		
• minimum	-5 °C	
• maximum	45 °C	
ambient temperature during storage		
• minimum	-40 °C	
maximum	75 °C	
number of test cycles for environmental testing according to IEC 60068-2-30	28	
Certificates		
reference code according to IEC 81346-2	F	
Approvals Certificates		

## General Product Approval







Confirmation



**Miscellaneous** 

**General Product Ap**other **Dangerous Good Environment** 



**Miscellaneous** 

Confirmation

**Transport Information** 

**Environmental Con-**<u>firmations</u>

Siemens has decided to exit the Russian market (see here).

Siemens is working on the renewal of the current EAC certificates.

Please contact your local Siemens office on the status of validity of the EAC certification if you intend to import or offer to supply these products to an EAC relevant market (other than the sanctioned EAEU member states Russia or Belarus).

Information on the packaging https://support.industry.siemens.com/cs/ww/en/view/109813875

Information- and Downloadcenter (Catalogs, Brochures,...)

http://www.siemens.com/lowvoltage/catalogs

Industry Mall (Online ordering system)

https://mall.industry.siemens.com/mall/en/en/Catalog/product?mlfb=5SM2645-0

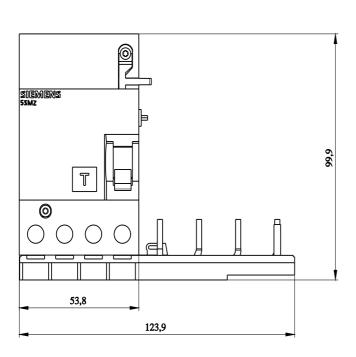
Service&Support (Manuals, Certificates, Characteristics, FAQs,...) https://support.industry.siemens.com/cs/ww/en/ps/5SM2645-0

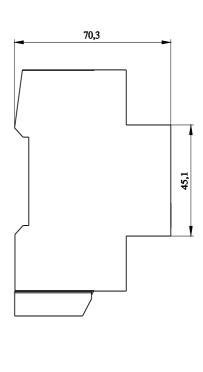
Image database (product images, 2D dimension drawings, 3D models, device circuit diagrams, ...) http://www.automation.siemens.com/bilddb/cax\_en.aspx?mlfb=5SM2645-0

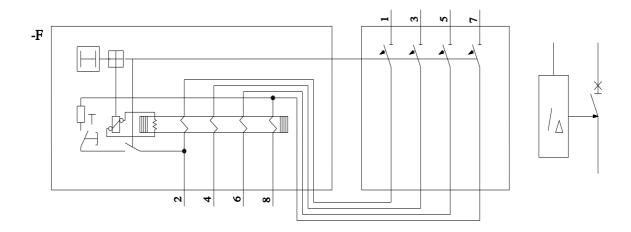
**CAx-Online-Generator** 

Tender specifications

http://www.siemens.com/specifications







last modified: 8/13/2023 🖸